



Citrus Producers Guide





DISCLAIMER

This guide contains a compilation of information from multiple coastal states in the Southeast U.S. Therefore, some of the links and resources may not be relevant or even appropriate for your location. Also, information in this document was provided by USDA and various university Extension staff and based on shared experiences preparing for and recovering from hurricane impacts. However, individual producer situations will vary, and STATE OR LOCAL GUIDANCE OR REGULATIONS, AND INSURANCE POLICIES SUPERCEDE THE RECOMMENDATIONS IN THIS GUIDE. This guidance should not be interpreted as required actions by regulatory or insurance agencies. Check with your local Extension agent; county, State, or Federal contact; consultant; or insurance agent regarding the appropriateness of these recommendations to your specific situation.

This guidance was developed by Fernando Alferez, PhD, Assistant Professor, Southwest Florida Research and Education Center, University of Florida-IFAS, Immokalee, Florida 34142; and Mongi Zekri, PhD, Southwest Florida Multi-County Citrus Agent, University of Florida, Institute of Food and Agriculture Sciences Extension, LaBelle, Florida 33975. Photo credit: Dr. Mongi Zekri



Citrus Producers Guide

This guide will focus on:

- Long- and short-term recommendations for building resilience to hurricanes in citrus groves, nurseries and citrus under protective screens (CUPS)
- Damage evaluation to assist with recovery
- Horticultural recovery efforts to put the trees back into production

Contents

Introduction	1
Building a Resilient Operation (Section 1)	3
Personal Safety	3
Recordkeeping, documentation, and insurance	3
Infrastructure	4
Crop concerns	7
Emergency planning	8
Long-Term Operation Maintenance (Section 2)	12
Prior to hurricane season	12
Monthly considerations during hurricane season	14
Short-Term Preparedness (Section 3)	16
Bracing for the hurricane	16
Personal safety the day before the hurricane hits	19
Post-Hurricane Recovery (Section 4)	21
Immediately after the hurricane has passed	21
Within a week following hurricane impacts	22
Within a month after hurricane impacts	28
Appendix	30
Farm Emergency Plan	30
Emergency Contacts List	35
Initial Site Planning	38
Resource Links	4 1

Introduction

Preparing for and recovering from hurricane events



People who live and work in the Southeastern United States are unfortunately familiar with the devastation and loss of life and property that can accompany a hurricane event. While hurricanes have always been a threat to the Southeast, with an average of over two strikes per year since 1900, the threat posed by hurricanes is growing. Recent studies suggest that as ocean temperatures continue to rise, hurricane intensity is increasing. Hurricanes of the future will likely be slower moving, higher category hurricanes that produce destructive winds and flooding.

To help producers remain resilient and productive in the face of this threat, the U.S. Department of Agriculture (USDA) Southeast Climate Hub developed this guide containing steps that can be taken to prepare for and recover from hurricane events. This guide is separated into four primary sections:

- The Building a Resilient Operation section outlines a range of considerations and systems that producers can put in place to increase their resilience to hurricanes.
- The Long-Term Operation Maintenance section lists specific pre-hurricane actions and periodic checks to be done on an annual basis (before hurricane season) and monthly basis (during hurricane season).
- The Short-Term Preparedness section lists specific actions to be done in the week before a hurricane arrives.
- The Post-Hurricane Recovery section outlines activities that producers can take to minimize their losses following a hurricane. It begins with actions immediately following a hurricane that are focused on safety and continues with ongoing actions a week out and a month out.

The guide also includes four appendices, including two customizable templates for a Farm Emergency Plan and an Emergency Contacts List. Directions on what to include in these two documents is outlined in the Building a Resilient Operation section. Their use is described in the Short-term Preparedness section. Both the plan and list should be periodically reviewed, as mentioned in the Long-term Operation Maintenance section. The appendix also includes an Initial Site Planning guide that can be referenced if purchasing or leasing new land, and Resource Links to helpful Federal, State and university Extension websites that are also referenced throughout the guide.

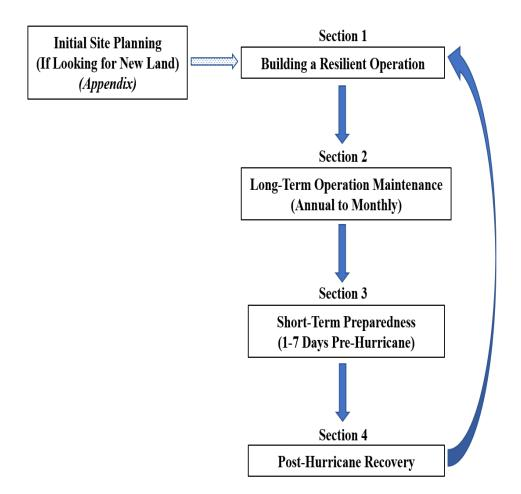


Figure 1. Flowchart for Citrus Producers Guide

Building a Resilient Operation

Systems that are recommended to be put in place well before the arrival of any hurricane to increase productivity and reduce your risk of damage and reduce recovery time

Agricultural operations in the Southeast U.S. can implement a range of measures to increase their resilience to hurricanes and tropical storms. Contact your local Extension office and other State and Federal resources for further information.

For more detailed information about land preparation, citrus nutrition, fertilizer recommendations, irrigation needs, and much more, see University of Florida Institute of Food and Agricultural Sciences (IFAS) Extension Nutrition of Florida Citrus Trees.

Personal Safety

 For safety tips and resources that facilitate informed decision making before, during, and after a hurricane strikes, see the U.S. Department of Homeland Security (DHS) Ready.gov website and NOAA National Weather Service Weather-Ready Nation Hurricanes website.

Recordkeeping, documentation, and insurance

- The importance of pre- and post-hurricane documentation cannot be overstated. Assistance for disaster recovery may not be available until weeks or months after a hurricane. Therefore, it is important for purposes of insurance compensation and recovery assistance to do thorough record keeping of the damages and losses sustained on your farm as well as your cleanup and recovery efforts.
- The worst time to find out that you do not have enough insurance, or the right insurance, to cover your damages is when you need help recovering. Regularly review your insurance policies with your agent to be sure you have adequate coverage, including flood insurance, for your facilities, vehicles, farm buildings and other structures, and crops. Be aware that there are limitations on how soon insurance coverage will take effect. Generally, insurance policies will not cover damage if the policy was not in place before a hurricane has formed.
- Establish an inventory system so that you know exactly what's on your farm
 at all times for potential insurance claims and disaster recovery assistance. It is
 critical to have a documented inventory (photos, videos, and written lists and
 descriptions) of your farm buildings, vehicles, and valuable equipment on your
 farm before a disaster occurs. Maintain accurate records of harvest, equipment

inventories, and supplies purchased. This inventory and documentation will be essential for filing insurance claims after the hurricane. Keep copies of this inventory in multiple places such as on your computer, off-site in a safe location, and on a cloud-based server using an established procedure to update and transmit the information weekly.

- Take these records with you when evacuating for hurricanes:
 - Inventories and documentation for insurance and disaster recovery
 - -Farm Emergency Plan
 - -Emergency Contacts List
- For more information, see:
 - The USDA Risk Management Agency (RMA) Crop Insurance website for news and information about insurance, including the <u>Hurricane Insurance</u>
 <u>Protection—Wind Index (HIP-WI) Endorsement</u>, for farmers and ranchers. Use their <u>agent locator</u> to search for approved insurance providers.
 - —The U.S. DHS Federal Emergency Management Agency (FEMA) National Flood Insurance Program <u>website</u> to learn more about flood insurance options for qualifying home and business owners.

Infrastructure

Buildings

- Consult topography and flood maps when building new facilities.
- Locate buildings above the 100-year flood zone whenever possible, and
 construct buildings and other structures to a minimum wind rating of 140
 miles per hour (mph), preferably 180 mph. For more guidance on protecting farm
 structures and buildings from winds and flooding, see the FEMA Compilation
 of Wind-Resistant Provisions and Design Guide for Improving Critical Facility
 Safety from Flooding and High Winds.

Power and back-up power

Circuit breakers

- Know the location of your main circuit breaker and breaker box. The box is generally located inside of buildings, but additional breakers may be located outside.
- Ensure that the breakers, including the main breaker, are correctly labeled.
 Correct labeling will help you ensure power is cut to the appropriate appliances or to the entire building.

Back-up power

• Create a Backup Power Plan, and store with your Farm Emergency Plan (see "Emergency planning" below).

Hurricane Preparation and Recovery in the Southeast: Citrus Producers Guide SECTION 1: Building a Resilient Operation

- Check with local, county, and State codes for any requirements to supply backup power during short-term emergencies.
- To provide power when the main power goes out, supply critical operating areas with a standby generator wired with a transfer switch. Several types of generators and diesel-powered pumps are available. Ensure that your generator is capable of supplying the power required by the irrigation pump to convey water to the entire area. Install generators with enough fuel storage for 2 weeks of full operation.
- Post the operating procedures near each generator. Consult your owner's manual for specific safety, maintenance, and operational recommendations.

Roads

- The primary driveway into the farm should have adequate drainage to prevent flooding. The road should be well packed with a solid base that will hold up to heavy equipment and trucks during extreme conditions. For more information on maintaining unpaved roads, see the USDA <u>Environmentally Sensitive Road</u> <u>Maintenance Practices for Dirt and Gravel Roads</u>.
- If you do not have a secondary entrance to your farm, construct one if possible to provide alternative access from a different road in the event the primary entrance is blocked.
- If the farm is in a location where all roads leading in and out may flood, purchase or make arrangements to rent or borrow a boat that can safely navigate the floodwaters to gain faster post-hurricane access to your property.

Water management

- Total water management is essential, including irrigation and drainage systems, and must take into account the water table and soil drainage. For in-depth information on water management in the grove, see <u>Drainage Systems for</u> Flatwoods Citrus in Florida.
- For more information about water management, see:
 - —Sustainable Agriculture Research & Education's (SARE) *Building Soils for Better Crops* Irrigation and Drainage chapters
 - -University of Florida IFAS Extension website
 - -Georgia Soil and Water Conservation Commission website
 - -Mississippi State University Extension Service website
 - -Virginia Cooperative Extension website

Drainage

 Total water management is essential, including irrigation and drainage systems, and must take into account the water table and soil drainage.

Hurricane Preparation and Recovery in the Southeast: Citrus Producers Guide SECTION 1: Building a Resilient Operation

- Increased sand content improves drainage, whereas higher silt and clay contents
 reduce drainage. In soils prone to developing a hard pan, perform deep tillage
 using a subsoil implement such as a ripper-bedder, or strip tillage to help
 improve soil percolation and reduce the time that water stands in flooded areas.
- Develop surface and subsoil drainage including a system of canals, ditches, beds, and/or drain tiles. Ditches between beds must have enough capacity to accommodate and channel excess water.
- Consider also creating water retention areas to reduce overall flooding during low- to moderate-intensity hurricanes.
- Make sure culverts are properly designed regarding size and location.

Irrigation

- Automated drip or micro-sprinkler irrigation systems must be installed and well maintained. This will allow you to fine-tune irrigation after flooding.
- Locate irrigation pumps in elevated areas to reduce flooding risks to the pump and install them with a backflow prevention device to avoid contamination in case of power loss. Keep the access road to the pump clear so that it is easier to bring in generators or diesel-powered pumps after a hurricane.

Water table

• The amount of flooding will be determined by your land's topography, the amount of precipitation received, and the pre-hurricane water table. The higher the pre-hurricane water table, the more likely that flooding will occur for a given amount of precipitation. The chance of flooding can be estimated by measuring the pre-hurricane water table and considering the effects of varying precipitation amounts:

A general rule of thumb is that 1 inch of rain will cause the water table to rise about 10 inches in fine textured soils, 6 inches in most of the flatwoods sandy soils, and 4 inches in coarse sands. It may take 4 to 6 days for the water table to return to its desired levels following rains of 1 inch or more. For example, if the water table is at 50 inches, 6 inches of precipitation will cause localized flooding on fine textured soils, but no flooding would occur on sandy soils.

Trees and windbreaks

- Remove trees that could potentially blow down and block the entrance to the farm.
- Consider adding windbreaks. Experience on two of the most popular species in Florida (eucalyptus and red cedar) showed that red cedar (*Juniperus virginiana*) resist strong winds much better than eucalyptus. A single row of trees surrounding the grove is enough to reduce wind speed. Trees should be planted far enough from the grove to allow normal grove management operations. For

a comprehensive list of species and characteristics, including rate of growth, spacing, and height, view <u>Living and Artificial Windbreaks for Citrus</u>. Keep trees or shrubs pruned and free of dead or dying branches.

- For more information, see:
 - USDA National Agroforestry Center website for information about how windbreaks can protect crops and provide economic, environmental and community benefits
 - University of Florida IFAS Extension website for information about planting windbreaks to protect citrus groves

Screens

- If growing citrus under protective screen (CUPS), install the screens so that can be easily removed and stored before a hurricane, and put back into place afterward.
- For more information about growing citrus under protective screen, see
 University of Florida IFAS Extension 2019-2020 Florida Citrus Production Guide.

Greenhouses

- Build greenhouses according to the codes in your area.
- Make sure roof is easily removable.

Debris disposal

Create a plan for salvage operations including a method of debris disposal. Learn
what materials and the specifications regarding composition of materials the
landfill nearest your farm will accept and identify alternatives if needed. For
disposal of chemicals or other hazardous materials, follow specific procedures to
meet U.S. Environmental Protection Agency (EPA) requirements.

Crop concerns

Variety selection

- Choose disease-resistant crop varieties to improve plant health and decrease susceptibility to outbreaks when plants stressed.
- The ability of citrus trees to withstand hurricane-force winds is influenced by the growth habit of the tree, the rootstock used, and the inherent strength of the scion wood. While data is limited, the following guidance was developed following recent hurricanes:

Hurricane Preparation and Recovery in the Southeast: Citrus Producers Guide SECTION 1: Building a Resilient Operation

Florida Panhandle:

- A study of damage sustained by citrus varieties during Hurricane Michael in 2018 found that no serious hurricane damage was sustained by the following variety/rootstock combinations:
 - -Owari or Brown Select satsumas on Trifoliate orange or Swingle rootstocks
 - Bud Blood on Trifoliate orange rootstocks
 - —Glen navel on Swingle rootstock
 - -Minneola tangelo on US897 or Swingle rootstock
 - -Nova on Kinkoji rootstock
 - —Tango on Swingle rootstock
- A number of other variety/rootstock combinations also performed fairly well with minimal damage:
 - -Early Pride on US897 and Swingle rootstocks
 - -Minneola tangelo on Swingle rootstock
 - -Orlando on Swingle rootstock
 - -Sugar Belle on Swingle rootstock
 - -Tango on US897 rootstock
- In contrast, the following variety/rootstock combinations sustained major damage:
 - -Sugar Belle on US897 rootstock
 - -US6377 on US897 rootstock
 - -US6385 on US812 and US942 rootstocks.

Southwest Florida

 Data from Hurricane Irma in 2017 showed that Hamlin and Valencia trees on Swingle or Cleopatra rootstock performed much better than on Flying Dragon and Volkameriana.

Emergency planning

Farm Emergency Plan

- U.S. Department of Labor Occupational Safety and Health Administration (OSHA) regulations require an employer with more than 10 employees to have a printed copy of an emergency action plan readily accessible to all employees. (If you have 10 employees or fewer, the emergency plan may be reviewed orally.)
 For more information about emergency preparedness for farm workers, see the OSHA Agricultural Safety Fact Sheet.
- Consider bringing together a disaster planning team, which could consist of the farm owner and engaged family members, the farm manager, an insurance representative, county Extension agent, and other individuals.

- Create your Farm Emergency Plan. See Appendix: Farm Emergency Plan for a sample plan that you can customize for your operation. The plan should include a checklist of tasks necessary to secure the facilities, fuel supplies, chemical supplies, and equipment; disconnect electricity and gas service; ensure that critical supplies are well stocked; etc. Develop two pre-hurricane checklists: one if evacuating the area, and one if you are staying.
- Make sure all of your employees know the formats (electronic or hard copy) and locations where the Farm Emergency Plan is stored.
- Consider creating a "hurricane suggestion box" where employees can place ideas
 for training and planning they believe would increase the operation's resilience
 and safety in the face of a hurricane, based on their previous experience.

Maps and signage

 Prepare or update maps for all facilities, including locations of alternate entry/ exit routes, electrical equipment (with shut-off options), fuel storage tanks (both above and below ground), propane tanks, compressed gas (for welding, etc.), and chemical spill equipment.

Hurricane tracking apps

• Download one or more computer and mobile device applications (apps) that model hurricane track predictions, send alerts, and track hurricane impacts. Given the rapid advance of mobile technologies, check for new options each year prior to hurricane season. The NOAA National Hurricane Center website is a good source for keeping up to date on the latest hurricane activities. For more information about emergency alerts, see the U.S. DHS Ready.gov website.

Roles and responsibilities

- Designate an Emergency Response Team for your farm. Members of the team should be:
 - —thoroughly trained and physically capable of performing assigned duties
 - -knowledgeable about the hazards found on the farm
 - trained in decision making regarding when to take actions themselves and when to wait on outside emergency responders
- Define a chain of command with clearly defined primary and secondary roles and each person's responsibilities. Some individuals may not be reachable after a hurricane, so alternative levels of authority need to be established to resolve critical issues quickly. In your Farm Emergency Plan, list who will be responsible for each task and how they'll report fire, flooding, building collapses, and other emergencies. Identify procedures to be followed by the people who remain to handle critical operations.

Communication

Emergency Contacts List

- Develop and maintain a list of all people connected with your operation that should be contacted in an emergency. See Appendix: Emergency Contacts List for a template that you can customize. The Emergency Contacts List should include names, phone numbers, email addresses, locations, and all other pertinent information for individuals (owners, family members, employees, employee family members), emergency responders, State and local agencies, contractors and suppliers, and anyone else who is on your farm on a regular basis or provides crucial emergency services.
- Keep copies of your Emergency Contacts List—hard copies as well as electronic copies—in multiple locations including your home, office, and vehicle; with all family members and key employees; and in additional safe locations. It is a good idea to have this information stored on your and your employees' cellular devices.

Lines of communication with local businesses and officials

• Establish communication with your local law enforcement and fire departments, electricity and gas providers, and other key groups to help them understand the nature of your business so that they can respond as needed in the event of a hurricane. Let them know the number of employees typically on site, the potential impact of the hurricane on crops, and the potential hazards that could lead to environmental contamination in the event of a flood or structural damage.

Post-hurricane communications

- Purchase a battery-powered or hand-crank radio to stay up to date about conditions beyond your property in case you lose electricity for an extended period of time.
- Consider ahead of time the locations where producers and others could meet if all communication lines are down (e.g., a local feed or equipment supplier).
- Contact a local AM radio station to see whether it could serve as a communication channel in the aftermath of a hurricane.
- For more information about communicating before, during, and after a major disaster, see the FEMA <u>website</u>.

Electricity and gas

- Contact your local utility company for guidance on how to disconnect power in the event of downed lines. Record their instructions in your Farm Emergency Plan.
- If certain equipment requires specialized shutdown procedures, train employees in these procedures.

Equipment operation

- Train personnel in the safe operation of unfamiliar equipment (such as generators or drainage pumps) that they may have to use in case of a hurricane.
- Make sure that appropriate employees are prepared to set up your backup generators. They should refer to your Backup Power Plan for information about where generators and generator fuel can be found, where they should be placed in preparation for a hurricane, and how they are to be connected to the electrical loads they will power.

Drones

- Consider getting an unmanned aerial vehicle (UAV) (i.e., drone) pilot license and purchasing a UAV. Small UAV quadcopters or hexacopters that can be equipped with visual or RGB cameras are relatively inexpensive (\$500 to more than \$2,000). Use of UAVs will help with damage assessment if accessing fields directly is impossible or unsafe. For regulations and information about operating a UAV, see:
 - U.S. Department of Transportation Federal Aviation Administration
 Unmanned Aircraft Systems <u>website</u>
 - —University of Florida IFAS <u>Preflight and Flight Instructions on the Use of</u> Unmanned Aerial Vehicles (UAVs) for Agricultural Applications

Chemical safety

 Take the necessary steps to prevent chemical spills from storage tanks containing fuel, herbicides, pesticides or other potentially dangerous liquids.

Basic emergency response skills

 Train all members of your Emergency Response Team in the use of various types of fire extinguishers, first aid, and CPR (cardiopulmonary resuscitation).

Long-Term Operation Maintenance

Periodic checks of systems already in place (described in the previous section)

Prior to hurricane season

Contact your local Extension office and other State and Federal resources for further information specific to your circumstances.

Annual review of emergency planning tasks

Farm Emergency Plan review and reassessment

- Review your Farm Emergency Plan with your employees to ensure that they are familiar with all elements. Make any necessary additions or updates.
- Review your Emergency Contacts List with your employees and update it with current names and contact information.
- Review items provided in the "hurricane suggestion box," and add them to your Farm Emergency Plan or training list as relevant.

Employee training

- Identify key tasks that employees will need to complete during hurricane preparation and recovery operations.
- Once each year, provide training for all employees that will participate in the key tasks identified above.

Personal health and safety tasks

- Make sure you and your employees have up-to-date tetanus shots.
- For information and links to time-specific guidance for preparing yourself and your home, visit the Ready.gov Hurricanes website.
- Download the FEMA <u>Mobile App</u> to learn emergency safety tips, receive realtime weather alerts and important disaster planning reminders, information about shelters and recovery centers, and more.

Recordkeeping, documentation, and insurance

 At the time of renewal, review your insurance policies with your agent to be sure that you have adequate flood insurance and coverage for vehicles, farm buildings and structures, and crops. • Keep records of harvest, equipment inventories, and purchases of supplies up to date. Long-term records will help to establish a production baseline from which losses can be determined. Be sure that copies of each are in a safe location chosen in the Building a Resilient Operation section above.

Infrastructure

Buildings and facilities

Inspect all buildings and all facilities for structural soundness. Perform
maintenance on facilities and infrastructure to repair items such as loose roofing
materials or improperly/inadequately grounded electrical equipment to reduce
hazard risk during a hurricane.

Drainage

- Tree recovery from temporary flooding is more effective under good drainage structure maintenance conditions. Clean out culverts and keep ditches clear through a good maintenance program, including using chemical weed control with a post emergent herbicide in the spring.
- View Aquatic Weed Management in Citrus Canals and Ditches.
- Regrade areas of the property that are prone to flooding to improve drainage.
- Check any new construction areas, housing developments, or Department of Transportation projects nearby to see whether they are affecting your land's drainage. Determine where the water is draining now, and address any new drainage needs before hurricane season begins.

Maintenance of trees, windbreaks, and roads

- Prune trees to remove broken limbs and minimize toppled or uprooted trees.
- Maintain windbreaks with regular pruning, especially if they are close to aerial power or telephone lines. To learn more about proper pruning practices, see:
 - —Inland Urban Forest Council <u>A Practical Guide to Proper Pruning of Trees and</u> Shrubs
 - -University of Florida IFAS Pruning Shade Trees in Landscapes website
 - -The OSHA Line-Clearing Tree Trimming Operations website
- Evaluate roads for any repairs or improvements needed before a hurricane arrives

Harvest equipment

• If possible, ensure that you have access to additional harvest equipment for increasing row capacity, as this can reduce the time required to harvest portions of your acreage under time-limited windows, such as when a hurricane is approaching. The demand for this equipment will rapidly increase as the hurricane approaches so plan early for this contingency.

Generators

- Do routine annual maintenance on backup generators. Replace old stored fuel with new, fresh fuel. Replace fuel filters, test all generator circuits, and make sure you have all necessary supplies on hand, including spare belts and fuel filters.
- Ensure that all essential equipment functions when powered by the backup generator.

Emergency equipment and supplies

- Maintain an ample supply of emergency medical supplies and have raincoats and boots available for employees.
- Maintain a supply of drinking water and dry and canned food sufficient for at least 2 weeks for employees who become stranded at the farm or who need to return to the farm before utility and emergency services are restored.
- Maintain an ample supply of weather-proofing supplies such as tarps and sandbags; fencing supplies; plumbing supplies; lumber, construction tools, nails, and ropes; portable lights; batteries; and battery-powered or hand-crank radios.
- Check supplies of shade cloth, greenhouse parts and covers, staple guns, staples, and poly tape.

Monthly considerations during hurricane season

See **Appendix: Resource Links** for local Extension offices and other State and Federal resources which you may consult for further information.

Weather monitoring

 During the June to November hurricane season, pay regular attention to longterm weather forecasts. Check your weather tracker daily if a hurricane is forecast to move closer to your area.

Equipment and supplies

- Check list of equipment and supplies for repairs that may be needed after the hurricane.
- Note supplies that take longer to deliver and order early to ensure they are available after a hurricane. Stockpile chemicals that are essential for your operation.
- Refresh emergency medical supplies, water, and dry and canned food supplies.
- Obtain sufficient quantities of plywood to protect windows and doors and store in a dry area. As the hurricane gets closer, plywood may be scarce or unavailable.

Farm equipment

• Contact your equipment manufacturers to establish procedures for dealing with damaged equipment. Make sure you won't invalidate your warranty if you attempt repairs yourself.

Fuel

Consider fuel needs for tractors, generators and farm vehicles. Any fuel stored
on site poses a contamination risk if storage tanks are not adequately protected
from flooding, especially if stored at a low elevation. If secure storage facilities
are available on site, arrange for fuel deliveries several days prior to the expected
hurricane impact.

Generators

• Verify there is adequate fuel to power the generators for at least 2 weeks.

Crop

• Monitor the water table regularly to drain excess water as needed. A general rule of thumb is that 1 inch of rain will cause the water table to rise about 10 inches in fine-textured soils, 6 inches in most of the flatwoods sandy soils, and 4 inches in coarse sands. It may take 4 to 6 days for the water table to return to its desired levels following rains of 1 inch or more. In south Florida, for example, flatwoods soils have a restrictive layer within 30 to 48 inches of the soil surface that acts as a barrier to downward water movement and can perch the water table, significantly affecting tree water relations. To optimize production and tree health, water table level should be monitored and maintained within an optimal zone. For more information on water table management, see University of Florida IFAS Extension Drainage Systems for Flatwoods Citrus in Florida.

Short-Term Preparedness

Specific actions to be done in the week before a hurricane arrives

Bracing for the hurricane

(1-7 days before a hurricane is forecast to strike)

First and foremost, take whatever precautions necessary to protect your family, your employees, and yourself. After that is accomplished, focus on protecting your farm. Once forecasters have put your area in a hurricane's path, there are a number of precautions you should take to prepare.

Employees' roles and responsibilities

- Review your Farm Emergency Plan with all employees and discuss each person's responsibilities.
- Continue to monitor hurricane track and strength updates. Listen closely for evacuation orders in your area.
- Determine whether individual employees plan to evacuate or stay during the hurricane. For those who evacuate, establish a schedule for checking in after the hurricane so that they know the extent of the damages and when it is safe to return. For employees who stay, be sure they have safe lodging, sufficient food and water, and an established plan for checking in.
- Ensure that all managers know their responsibilities prior to, during, and after the hurricane. Handling the hurricane damage is too much work for 1 or 2 people.
- Ensure that personnel have training in first aid and key personnel know how to operate unfamiliar equipment (for example, a chainsaw to remove trees blocking roads).

Communications

- Ensure that all communication equipment is in good working order. Keep
 mobile devices fully charged. Have rechargeable battery packs or charging cables
 for your vehicle to maintain communication. Texting may be a more valuable
 form of communication than calling when the cellular mobile networks may be
 overwhelmed.
- Identify a meeting point for all employees at the farm and elaborate a protocol for meeting after the hurricane.

Food, water, and cash

- Make sure your operation still has at least a 2-week supply of drinking water as well as dry and canned food.
- Provide a storage container for potable water and label it as potable—for human consumption—as distinct from water for agricultural use. Washing lines require potable water, and if county or city water is the primary source of water for a packing shed, be sure to have water on hand in case municipal water becomes unavailable.
- Secure cash reserves for purchasing supplies after the hurricane. In widespread power outages, credit and debit cards will not work, and many vendors do not accept checks.

Recordkeeping, documentation, and insurance

- Ensure that important documents are in a safe, dry place and that duplicates are in alternative locations off site.
- Document the State of the facilities and the groves before the hurricane. Take photographs and video (where helpful), record crop maturity, and estimate yield, as this will aid with insurance claims and disaster recovery assistance. If citrus trees are damaged or lost, these records will help with the damage assessment and post-hurricane claims. Check with your Extension or crop advisor on the best way to calculate a yield estimate for your crop.
- If you have insurance through FEMA's <u>National Flood Insurance Program</u>, your policy may cover up to \$1,000 in loss-avoidance measures such as installing sandbags and water pumps to protect insured property. Check with your insurance provider to confirm. Keep copies of all receipts and a record of the time spent performing the work and submit these documents to your insurance adjuster when you file a claim to be reimbursed.

Equipment

- Ensure that all emergency equipment is ready (e.g., compressors and heavy machinery).
- Make sure chainsaws are in good working condition. Stock up on fuel mixture
 and bar and chain oil. Sharpen the chain, keep the saw file and saw wrench close
 at hand, and make sure you have a spare chain.
- Move all non-critical farm equipment to higher elevations or store in secure buildings.
- Move pesticides, herbicides, and fertilizers to a secure place, on high ground above any potential flooding if possible.
- Ensure that tanks containing fuel, fertilizer, and other liquids are kept full and tied down.

Hurricane Preparation and Recovery in the Southeast: Citrus Producers Guide SECTION 3: Short-Term Preparedness

- Make sure that farm equipment you will need after the hurricane, such as tractors with front-end loaders or skid-steer loaders, is fully fueled and operational.
- Unplug computers and other electronic equipment to protect from electrical surges, and store these items safely.

Infrastructure

Backup generators

• Be sure your backup generators are fully operational, with full fuel tanks and portable fuel storage tanks. Your generators may have to run for several days until the power company can restore electricity. Review the owner's manual for the maximum run time and other unit specifics.

Fuel

- Make sure that you have at least a 2-week supply of diesel and gas. Be sure the supplier understands how much you use daily and that it is necessary for farm operations. If secure storage facilities are available on site, arrange for fuel deliveries several days prior to the expected hurricane impact. Consider fuel needs for tractors, generators and farm vehicles.
- Service stations will not be able to supply fuel if they do not have electric power for the pumps, so make sure portable fuel storage tanks are full.
- Any fuel stored on site poses a contamination risk if storage tanks cannot be adequately protected from anticipated flooding. Move them to higher ground or secure in place.

Electricity and gas shut-off

- Consult your Farm Emergency Plan and follow procedures for disconnecting electrical power and gas to some or all buildings and any non-critical equipment in danger of being flooded.
- Shut down gas pumps.

Buildings and grounds

- Secure building components—Check on the security of roofing and siding materials and windows and doors, and make sure all other building components are tied down securely. Secure windows with plywood, fiberglass, or metal coverings.
- Secure outdoor objects—Secure outside objects around your farm so that they don't blow away or become hazardous projectiles.

Hurricane Preparation and Recovery in the Southeast: Citrus Producers Guide SECTION 3: Short-Term Preparedness

- Protect greenhouses
 - -Properly secure greenhouse infrastructure.
 - —If roof integrity is questionable, or if wind speeds will compromise integrity, remove the greenhouse roof entirely and store in a safe location.
 - -Remove greenhouse plastic and shade cloth.
- Screens
 - -Whenever possible, remove screen from screenhouses
 - —If trees are growing in pots (i.e. airpots), place them laying down on the ground to avoid limb damage.

Roads

• If the roads leading to the farm are likely to flood, stage your boat in a secure, easy-to-access location.

Drainage

- Check drainage ditches and culverts around your facilities and remove any debris.
- Pump down all water from ditches to the maximum extent possible.

Supplies

• Review inventories and order any additional supplies that can be delivered before the hurricane.

Crop

• If trees are potted, lay them on the ground to avoid wind damage.

Harvesting

 If the crop has reached maturity, harvest the groves most vulnerable to flooding or restricted access, and/or the groves that are most mature.

Application of fungicides

• If the crop is still immature, assess the potential need for fungicide or fertilizer applications before grove access becomes limited.

Personal safety the day before the hurricane hits

- Perform a final verification of the hurricane track and strength. Listen closely for evacuation orders for your area.
- Obey all mandatory evacuation orders. Failure to do so can put you and your workers at risk and could tie-up rescue resources. Do not require your personnel to be present on the farm either, since they also have to prepare themselves and their families.

Hurricane Preparation and Recovery in the Southeast: Citrus Producers Guide SECTION 3: Short-Term Preparedness

- Make sure your employees have evacuated to secure areas at least 1 day prior to hurricane impact. If some staff will remain on site, confirm that they have access to structures on high ground or elevated slabs or pylons that can withstand hurricane winds and rain, sufficient stores of clean water and food, medical supplies, working radios or cell phones, and sufficient battery or generator power. Those workers remaining on site will likely need to rely on cell phone/text communication with evacuated supervisors and colleagues, since local radio and television communications often black out for several hours as a hurricane passes. Local first responders may also be out of communication at the time of hurricane impact.
- Personnel remaining on site to monitor the farm until the last moment should keep an eye on water levels in low-lying areas so that they may give sufficient warning and allow workers to exit the operation before levees, surrounding roads, and highways are blocked with floodwaters.

Post-Hurricane Recovery

Activities that can be taken to minimize losses immediately after, a week after, and a month after a hurricane

Immediately after the hurricane has passed

Safety

- Make safety your first priority. Do not rush back into a facility until you are sure it is safe. Note the integrity of buildings, power lines, trees, equipment, and electrical and gas systems that may have been damaged during the hurricane. Address all hazards to ensure safety before proceeding with recovery actions.
- Continue to watch the weather forecast. Are waters still forecast to rise more than they are now? Some floodwaters peak up to a week after the hurricane.

Electricity and gas

- Avoid downed power lines, as these may still be live and represent an
 electrocution hazard. Operate on the assumption that all downed power lines are
 live.
- When restoring electricity to buildings that have flooded, use extreme caution and consult with an electrician and your power provider. See the Alabama Cooperative Extension System guidance on <u>restoring electrical power</u> after flooding.
- Natural gas or liquid petroleum (LP) gas leaks can cause deadly explosions. Check for natural gas or LP gas leaks, and if a leak is suspected, turn off the gas, evacuate the area, and notify your gas company and local law enforcement. Tell employees to stay clear.

Groundwater

• After a flood event, groundwater should be used with caution if contamination is suspected anywhere in the general vicinity.

Roads and buildings

- Before entering any buildings, check for levee breaches, rising or incoming water, and evidence of structural fire or damage.
- As soon as it is safe, call in the employees needed for inspection and clearing debris from roads. Cordon off areas that are unsafe.

Security

• Watch your farm for unwelcome visitors like looters. Secure your equipment and farm entrances, and make sure your security cameras are operational.

Recordkeeping, documentation, and insurance

- In the aftermath of a hurricane, take detailed notes of fields damaged with accompanying photographs of each field demonstrating the losses, as this may be critically important later. Do not begin cleaning up or repairing damage until you have thoroughly documented the damage. Contact your crop insurance adjuster as soon as possible to decide on the best plan moving forward with potential damage to your crop. (See the "Within a week following hurricane impacts" below regarding post-hurricane documentation.)
- If you have experienced flooding and have flood insurance through the FEMA National Flood Insurance Program, visit their <u>website</u> for more information about starting a claim.

Within a week following hurricane impacts

Personal health and safety

- Take care of yourself during recovery. Disasters and the recovery period
 afterward take a toll on human health. Disaster recovery takes a long time and
 can be very stressful. For guidance to help you through this difficult time, see:
 - -Colorado State University Extension Coping with Natural Disasters
 - North Carolina Cooperative Extension <u>Tips for Handling Family Stress After</u>
 Disasters

Communications

 The local supply/seed stores are often natural sources of information if the power is down and electronic communication is limited. In addition, radio stations have generators that allow them to transmit if their towers are not damaged.

Recovery assistance

 Before beginning cleanup, talk with your insurance company and consult with disaster assistance program agents to learn about available programs, eligibility requirements, and application procedures. (See "Disaster assistance" below for more information about assistance programs.)

Documentation of damage

 Many disaster assistance programs will become available after the disaster, perhaps even years later, and an operation can only receive assistance for damage that was documented. For instance, the <u>Emergency Conservation Program</u> (ECP),

administered by FSA, can compensate farmers for repairing damage due to a natural disaster which would create new conservation problems. The work must be documented, and farmers must have gotten authorization from their local USDA office in advance.

Photos and video

 Take photos or video first, before beginning any cleanup or repairs. Photograph and take video of damaged crops and property, with written notes describing what is in the pictures and where they were taken. This "after" documentation will be used with your pre-hurricane "before" documentation to clearly show your losses.

Drones

• If you own and have a license to operate a UAV (i.e., drone), utilize it now to take aerial photographs of damage to your fields. Some local Extension offices might have access to drones and personnel with a drone pilot license to assist you.

Written records

• Keep a notebook with you throughout the recovery period. Describe the work you did and record all expenses. Keep a running log of names and what was discussed during conversations with insurance, State, and Federal agency contacts to create a valuable, third-party record of your recovery efforts that can be used later as documentation for disaster assistance programs. You may not remember everything that was discussed at these meetings, so have a second person involved in the conversations if possible so that one can ask questions and the other can take notes.

Disaster assistance

- Communicate early and often with recovery assistance contacts. Check in with them throughout the recovery process. Note that assistance will vary from one hurricane to the next and one budget year to the next.
- Call your local <u>FSA Office</u> to report any losses or damages and inquire about available assistance programs, application procedures, and deadlines.
- Check in with your local Cooperative Extension office, USDA agencies, and your State department of agriculture to see what assistance may be available following the hurricane.
- Consult the following resources:
 - —FEMA Individual Disaster Assistance website to find the closest recovery center and other resources to assist you during your recovery
 - USDA Disaster Resource Center's Storm website for updates on emergency designation areas and available assistance programs
 - <u>Farmers.gov</u>, including the five-step <u>Disaster Assistance Discovery Tool</u> to learn which USDA disaster assistance programs are available to assist you with your recovery
 - U.S. Department of Labor's Disaster Unemployment Assistance Program website

- To learn more about USDA Disaster Assistance Programs that may be right for you, see:
 - Noninsured Crop Disaster Assistance Program (NAP)—FSA program that
 provides assistance for eligible farmers who suffer losses or are prevented
 from planting agricultural commodities that are not eligible for protection by
 Federal crop insurance
 - Emergency Farm Loans
 FSA program that provides eligible farmers and ranchers low-interest loans to help them recover from production and physical losses
 - Disaster Set-Aside Program
 —FSA program that allows eligible FSA borrowers
 to skip an annual installment payment and move it to the end of the loan
 repayment period
 - —<u>Emergency Watershed Protection</u> (EWP) Recovery Assistance—NRCS program that provides financial and technical assistance to quickly address serious and long-lasting damage to infrastructure and land
 - —EWP Floodplain Easement Program (EWPP-FPE)—NRCS program option for converting land to permanent easements for the purpose of improving floodplain management and reducing the threat to life and property
 - Environmental Quality Incentives Program (EQIP)—Year-round NRCS rehabilitation program with funding authority to provide financial assistance to repair and prevent excessive soil erosion caused or impacted by natural disasters
 - Emergency Conservation Program (ECP)—FSA program with technical assistance through NRCS that helps eligible farmers and ranchers repair damage to farmlands caused by natural disasters

Insurance claims process

Begin the insurance claims process (Federal, private, or both). Accurate losses
of inventory and equipment may not be fully documented yet, but insurance
claims can take months to resolve following hurricane events so start the
paperwork now.

Infrastructure assessment and repairs

- Assess damage to equipment and infrastructure and form a prioritized list of needed repairs.
- Gather quotes from qualified vendors to make repairs to facilities and equipment. Vendors are often overwhelmed in the months following a hurricane, so making contact soon after the hurricane is important for an expedient response.
- Monitor fuel levels in backup generators and order additional fuel as needed.

Crop

Grove inspection and water management

- Visually inspect the grove and do an initial damage assessment. Visual
 inspection can be done safely, easily and quickly by using UAVs (drones) if
 available. See information about drone usage under "Building a Resilient
 Operation" above.
- Reset potted trees to an upright position. Upright toppled trees as soon as possible. Sometimes this cannot be done within 1 week. Experience shows that tree recovery is good even for trees that were toppled after 3 weeks.
- Remove water from the grove, ideally in the first 72 hours, to avoid root damage from flooding.
- As soon as possible, reinstall plastic covers in greenhouses and screens for structures and for citrus under protective screens (CUPS). This should be done within 1 week of the hurricane to avoid psyllids and other pests from coming into contact with the trees.
- Prune back toppled trees and remove any broken limbs.
- Paint exposed trunks and branches with white latex paint that is non-phytotoxic to prevent sunburn.

Assessment of damage from flooding

- If there was flooding, assess whether root damage occurred. Short-term
 estimates of flooding stress can be obtained by digging into the soil and
 smelling soil and root samples. Sour odors indicate an oxygen-deficient
 environment that can kill the roots. The presence of hydrogen sulfide (a
 disagreeable rotten egg odor) and sloughing roots indicate that feeder roots are
 dying.
- Symptoms of flooding injury may occur within a few days or weeks, but usually show up after the water table has dropped and the roots become stranded in dry soils. The death of roots may lead to leaf wilting, leaf drop, chlorosis, dieback, and tree death.
- With acute water damage, foliage wilts suddenly followed by heavy leaf drop.
 Trees may totally defoliate and die, but more frequently partial defoliation is followed by some recovery.

Fungicide application and harvesting

- Identify groves in most immediate need of fungicide application and make plans to apply by ground when the conditions allow.
- Assess equipment damage and take this into account for upcoming harvest operations. This will help in developing a plan for the coming weeks and months.

 Any groves that were damaged but not flooded and are able to be harvested should be prioritized from the least to most damaged to minimize profit losses.

Diseases, pests, and weeds

- Diseases may develop if the crop has been flooded for 3 or 4 days.
- If your groves have been flooded with off-farm water sources, be aware of weed seeds that have not traditionally been a problem on your farm but could have been carried in and be aware of the management implications from this in subsequent seasons.

Floodwater contamination

 "Floodwater" refers to the overflow of external sources of water such as rivers or canals and not to direct precipitation that may pool in or near your fields or facilities.

Food and water

• All water should be tested prior to use for drinking, cleaning food contact surfaces or produce, or for production activities. Ground water sources should be submitted for microbial and chemical testing, regardless of whether the wellhead was flooded, to ensure that the aquifer was not contaminated and to monitor wells for coliform contamination. This is particularly critical for drinking water and water that will come into contact with food. Some growers on municipal water systems, particularly those a substantial distance from the distribution center, may be advised to submit a microbial water test (after boil water advisories are no longer in effect) to verify the integrity of the distribution line to their farm or operation. If a surface water source was flooded, water should undergo microbial and chemical testing prior to reuse for production activities. If microbial levels exceed acceptable levels, a water treatment system (e.g., ultraviolet [UV] light, peroxyacetic acid) may need to be used until subsequent tests indicate the levels have stabilized.

Crops

Soil contamination

- If floodwater entered your groves, consult your local U.S. Food and Drug Administration (FDA) office and State, industry, and/or university Extension specialists for guidance on how to proceed. The U.S. FDA recommends determining the source of floodwaters (and the likelihood that they carried human pathogens), letting groves dry before reworking, and testing for pathogens. Other specialists suggest a 30- to 60-day wait period to reduce bacterial contamination of soil. Chemical contamination may require a longer waiting period depending on the chemical and the level of contamination.
- Collect soil samples throughout the flooded portion of your fields and test them for known contaminants and general chemical contamination. For more information about soil testing, visit the (Alabama Cooperative Extension

System <u>website</u>; University of Florida IFAS Extension <u>website</u>; University of Georgia College of Agricultural & Environmental Sciences <u>website</u>; Louisiana State University AgCenter <u>website</u>; Mississippi State University Extension System <u>website</u>; North Carolina Cooperative Extension <u>website</u>; Clemson University Extension website; Virginia Cooperative Extension website.)

- See U.S. FDA <u>Guidance for Industry: Guide to Minimize Microbial Food Safety</u> Hazards for Fresh Fruits and Vegetables.
- Take measures to avoid cross-contamination between flooded and nonflooded fields. Do not use equipment in a nonflooded field that was used in a flooded field unless it has been cleaned and sanitized.

Crops for human consumption

- If the edible portion of the crop has come in contact with flood waters keep it separate from uncontaminated portions of the crop and dispose of it. This applies to surface crops; underground crops; crops with a hard skin or shell; grain, nuts, corn, and similar crops; and others. For more information, see the U.S. FDA's:
 - —<u>Guidance for Industry: Evaluating the Safety of Flood-affected Food Crops for Human Consumption</u>
 - —Safety of Food and Animal Food Crops Affected by Hurricanes, Flooding, and Power Outages
- If floodwater was nearby but did not contact the edible portion of the crop, work with State regulators and U.S. FDA offices to determine whether the crop is considered adulterated.

Crops for animal consumption

If your crop was intended for animal food, see FDA guidance at:

- Crops Harvested from Flooded Fields Intended for Animal Food: Questions and Answers
- Resources for Animal Food Producers in Flooded Areas

Potential Salt Damage

- Higher soil salt levels can accompany hurricane surges and cause severe damage and die-back to your crops. Citrus crops are classified as sensitive to salt water and yields will decrease with elevated salt levels. Avoid measuring (electrical conductivity with a probe, as this will result in artificially high values.
- The most important salts to be aware of after a hurricane surge are sodium, chloride, and some extended nitrates. Some of the salts can be leached out with additional watering, but this can result in nutrient deficiencies that must be addressed with fertilization following a soil test.
- Contact your university Extension office if you suspect your crops have been damaged by salt water

Within a month after hurricane impacts

Recovery assistance and insurance claims

- After many natural disasters that result in widespread damage, additional programs often become available to aid with agricultural losses. These programs are not guaranteed, however, and are generally handled on a case-by-case basis depending on the hurricane's impact. In addition, some programs require additional processing time for a special appropriation from the U.S. Congress and Presidential approval.
- While a special allocation may not be immediately available, it is important to document losses and to illustrate to your legislators the impact of the hurricane on your operation. This information will help promote policy decisions and additional allocations that may become available.
- Continue to follow up on the insurance claims process. Begin filing for any additional State or Federal disaster assistance programs for hurricane recovery.
- Visit the USDA Disaster Resource Center Storms <u>website</u> for updated information about FEMA aid and other disaster programs.
- Continue to document everything and keep a record of conversations with agency contacts. This creates a valuable, third-party record of your recovery efforts that may be used later as documentation for assistance programs.

Organic certification

If your farm is organic, it is important to consider how the hurricane impacts
may affect your certification. Temporary variances from some organic practices
are possible, so contact your certifier to determine whether your practices
qualify. It is most important to report prohibited substances that may have
infiltrated your farm during the hurricane.

Infrastructure and equipment.

- Continue to gather quotes from qualified vendors to make repairs to facilities and equipment. Vendors are often overwhelmed in the months following a hurricane, so making contact soon after the hurricane is important for an expedient response.
- Monitor buildings for water damage or mold development, and monitor wells for coliform bacteria.
- Continue to refill fuel tanks and check backup generators until full power is restored.
- Perform general and preventative maintenance on any equipment that was flooded. Keep all receipts for parts and labor as well as a list of any equipment that is determined to be a total loss.

 Examine drainage ditches and canals to determine to what extent they were silted in by floodwaters and need repair and cleaning of debris. Clean and/or repair drainage ditches on site.

Crop concerns

Pruning and irrigation

- If necessary, prune damaged citrus trees by removing broken limbs and pruning back older branches about 8 inches (20 cm) to encourage fall flushing.
- Suspend irrigation in order to minimize flooding and water damage. Once the grove has recovered from flooding, normal irrigation scheduling may then resume.
- Maintain subsurface moisture to promote development and growth of feeder roots. Reduce irrigation amounts but increase the frequency, as this will provide adequate water to the depleted, shallow root systems, allowing them to regenerate. In heavily damaged root systems, frequent irrigation at reduced amounts may be necessary for more than 1 month—well into the winter months—to allow enough time for roots to resume new growth.

Fungicide application

- Evaluate soil and root conditions after flooding has subsided and determine the potential for fungal invasion through soil sampling and propagule counts.
- If there is a Phytophthora problem, fungicides may be used. Use of fungicides should be based on rootstock susceptibility and history of Phytophthora disease problems in the grove.
- For more details on how to assess these parameters, view University of Florida IFAS Extension:
 - -Drainage Systems for Flatwoods Citrus in Florida
 - -Citrus 101 Citrus Diseases

Fertilization

- Adapt fertilization protocols to the new situation.
 - —Adjust fertilization rates and schedules for flood-damaged trees, with damaged trees needing more fertilization to promote new growth.
 - To address severe leaf loss and maintain fruit production, use balanced nutrition.
 - —Apply foliar or light soil applied fertilizers more frequently to allow roots to regenerate. Periodically perform a visual inspection of the trees to assess the recovery and adjust the fertilizer program.
 - —For more details about fertilization guidance after hurricane, see Chapter 11 of University of Florida IFAS Extension Nutrition of Florida Citrus Trees.

Appendix

Farm Emergency Plan

Hurricane preparedness can have a direct effect on your farm's profitability and long-term survival. For agricultural operations in hurricane-vulnerable regions, it is critical to have a Farm Emergency Plan in place outlining key tasks and different people's roles and responsibilities as you brace for the hurricane. Your Farm Emergency Plan can save valuable time in a chaotic situation when multiple challenges clamor for immediate attention, helping you prioritize your actions and recover from the hurricane as efficiently as possible.

Use this sample plan to customize for your operation. Preparation for these tasks—putting the systems in place—is described in the main guide (see "Emergency planning" in the Building a Resilient Operation section). Though there is some overlap with the tasks listed in the Short-Term Preparedness section, this sample plan is intended to be a document you can use during an actual emergency.

Before the hurricane

Tracking the hurricane

Use your hurricane tracking app. The NOAA National Hurricane Center <u>website</u> is a good source for keeping up to date on the latest hurricane activities. Learn more about emergency alerts at the U.S. DHS Ready.gov <u>website</u>.

Emergency Response Team

- Gather the members of your farm's Emergency Response Team, who have been thoroughly trained in their respective tasks and are knowledgeable about the hazards found on the farm.
- Review the chain of command and individuals' primary and secondary roles and responsibilities.
- Discuss modes of communication as well as alternatives in case any communication channels become unusable during or after the hurricane.
- Review your farm's Emergency Contacts List.

Hurricane Preparation and Recovery in the Southeast: Citrus Producers Guide APPENDIX: Farm Emergency Plan

Employees' status and location

Review procedures to account for all people and employees after an emergency
evacuation. Determine who will evacuate and who (if anyone) will stay during
the hurricane. For those who evacuate, establish a schedule for checking in after
the hurricane. For those who stay, be sure they have safe lodging and sufficient
food and water and establish a clear plan for them to check in.

Maps and emergency escape routes

 Using the map of your farm with all buildings and contents, review emergency escape routes and hurricane preparation procedures for each building, facility, and area of the operation.

Emergency equipment and supplies

Locate the following equipment and supplies:

- Emergency medical supplies
- Raincoats and boots
- Weather-proofing supplies such as tarps and sandbags
- Fencing supplies
- Plumbing supplies
- Lumber, construction tools, nails, and ropes
- Portable lights, batteries, and battery-powered or hand-crank radios

Food, water, and cash

- Make sure there is a 2-week supply of dry and canned food and drinking water (at least ½ gallon per person per day) stored on site if personnel will be staying on site.
- Secure cash reserves to use for purchasing supplies after the hurricane.

Facility security

- Ensure that important documents are in a safe, dry place.
- Check on the security of roofing and siding materials and windows and doors, and make sure all other building components are tied down securely.
- Secure outside objects around your farm, so that they don't blow away or become hazardous projectiles.
- Protect greenhouses (if applicable).
- Check drainage ditches and culverts around your facilities for debris.
- Pump down all water from ditches.

Hurricane Preparation and Recovery in the Southeast: Citrus Producers Guide APPENDIX: Farm Emergency Plan

Equipment

- Ensure that all emergency equipment is ready (chainsaws, compressors, heavy machinery, etc.).
- Move all non-critical farm equipment to higher elevations or store in secure buildings.
- Move pesticides, herbicides, and fertilizers to a secure place, on high ground if possible.
- Make sure that farm equipment you will need after the hurricane, such as tractors with front-end loaders or skid-steer loaders, is fully fueled.
- Be sure your backup generator(s) are fully operational. Fill the fuel tank(s) and portable fuel storage tanks.

Fuel

- Make sure you have a minimum of a 2-week supply of diesel and gas. Be sure the supplier understands how much you use daily and that it is necessary for farm operations. If secure storage facilities are available on site, arrange for fuel deliveries several days prior to the expected hurricane impact. Consider fuel needs for tractors, generators, and farm vehicles.
- Any fuel stored on site poses a contamination risk if storage tanks cannot be adequately protected from anticipated flooding. Move to higher ground or secure in place.
- Since fuel may be unavailable if service stations have no power, make sure portable fuel storage tanks are full.
- Ensure that tanks containing fuel, fertilizer, and other liquids are kept full and are tied down.

Backup generators

- Retrieve backup generators and fuel and place them where needed.
- Connect generators to critical electrical loads as outlined in your Backup Power Plan.

Hurricane Preparation and Recovery in the Southeast: Citrus Producers Guide APPENDIX: Farm Emergency Plan

Electricity and gas shutdown

[Outline the shutdown procedures for electricity and gas, according to instructions you are given by your utilities and other experts.]

[Outline the shutdown procedures for specific equipment.]

Service or equipment to be shut down	Procedures for shutdown

Crop

[Add actions specific to your crop.]

Immediately after the hurricane

Safety

- Make safety your first priority. Do not rush back into a facility until you are sure it is safe. Use extreme caution due to the potentially injurious situations presented by weakened trees and damaged structures, equipment, and electrical and gas systems.
- Continue to watch the weather forecast. Are waters still forecast to rise more than they are now? Some floodwaters peak up to a week after the hurricane.

Electricity and gas

- Avoid downed power lines as these may still be live and represent an
 electrocution hazard. Operate on the assumption that all downed power lines are
 live. Remember that a downed power line on a fence may energize the fence.
- When restoring electricity to buildings that have flooded, use extreme caution and consult with an electrician and your power provider. See the Alabama Cooperative Extension System guidance on <u>restoring electrical power</u> after flooding.
- Natural gas or liquid petroleum (LP) gas leaks can cause deadly explosions.
 Check for natural gas or LP gas leaks, and if a leak is suspected, turn off the main property gas line, evacuate the area, and notify your gas company and the authorities. Tell employees to stay clear.

Hurricane Preparation and Recovery in the Southeast: Citrus Producers Guide APPENDIX: Farm Emergency Plan

Roads and buildings

- Before entering any buildings, check for levee breaches, rising or incoming water, and evidence of structural fire or damage.
- As soon as it is safe, call in the employees needed for inspection and clearing debris from roads.
- Cordon off areas that are unsafe.

Security

• Watch your farm for unwelcome visitors like looters. Secure your equipment and farm entrances, and make sure your security cameras are operational.

Insurance and documentation

- Do not begin cleaning up or repairing damage until you have thoroughly documented the damage. Contact your crop insurance adjuster as soon as possible to decide on the best plan for moving forward with potential damage assessment, cleanup, and repair.
- If you have experienced flooding and have flood insurance through the FEMA National Flood Insurance Program, visit their <u>website</u> to learn how to start a claim.

Emergency Contacts List

You may customize this for your operation. Delete items that do not pertain to your commodity or location and add companies or organizations specific to your commodity.

Individuals

Name(s)	Role(s)	Phone number(s)	Notes
	Owner(s)		
	Members of the Emergency Response Team		
	Other key employees or managers		

Emergency Services

Organization	Name(s)	Phone number(s)	Notes
Emergency medical responders			
Hospitals			
Fire department			
Sheriff's office			
Emergency management agency			

Hurricane Preparation and Recovery in the Southeast: Citrus Producers Guide APPENDIX: Emergency Contacts List

Utilities, Roads, and Trees

Organization	Name(s)	Phone number(s)	Notes
Electric utility or cooperative			
Natural gas utility			
Water utility			
County road department or State Department of Transportation			

Insurance Companies

Organization	Name(s)	Phone number(s)	Notes
Commodity insurance companies			

Contractors

Organization	Name(s)	Phone number(s)	Notes
Electrical contractor			
Plumbing contractor			
Mechanic			
Fuel supplier			
Generator servicing			
Equipment dealer			
Equipment rental company (emergency generators, lifts, etc.)			

Hurricane Preparation and Recovery in the Southeast: Citrus Producers Guide APPENDIX: Emergency Contacts List

Federal, State, and County Organizations

Organization	Name(s)	Phone number(s)	Notes
State Department of Agriculture			
County/ University Extension Office			
County emergency management agency			
County Health Department			
USDA Farm Service Agency			
USDA Natural Resources Conservation Service (NRCS)			
U.S. DHS Federal Emergency Management Agency (FEMA)			

Initial Site Planning

Considerations when deciding on a new location to establish or purchase land for citrus operations

The National Oceanic and Atmospheric Administration (NOAA) developed a <u>map</u> for illustrating the probability that an area of the country will be hit by multiple hurricanes, expressed as the number of years between hurricanes, (known as the return period, Figure A1). While no model can determine when and where hurricanes will strike during any given hurricane season, the return period map is a good indication of relative hurricane risk.

It is important to remember that this map represents a long-term average and that even if the average return rate for a hurricane is 25 years, hurricanes could still occur at one spot on successive years or even in the same year. It is also important to understand that while most data show only where hurricanes have made landfall, they can also move hundreds of miles inland causing significant wind damage and flooding.

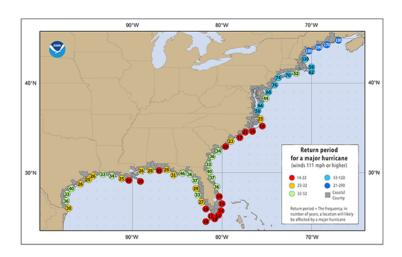


Figure A1. Return period (years) for major hurricanes for the coastal Eastern United States. Graphic provided by the National Oceanographic and Atmospheric Administration (NOAA).

Use NOAA's Historical Hurricane Tracks tool for a map and dates of hurricanes that have impacted your area in the past 150 years. The timing and track of historic hurricanes may be different than those for future hurricanes and should be used with caution.

Site characteristics

Topography

- When planning for long-term preparedness, evaluate a potential site for your
 citrus operations with an eye toward reducing the risk of surface flooding or
 coastal storm surge. It is unlikely that all risks can be avoided. However, the
 negative considerations of an elevated open site are often less than those of lowlying areas susceptible to flooding.
- Land should be gently sloping with adequate drainage. Avoid steeper slopes if possible and terrace them if necessary.
- If possible, choose a site that has higher-elevation areas so that equipment can be easily moved to avoid flooding.

Flood risk and hurricane surge

- Assess historic and predictable patterns of flooding to determine which areas are at the highest risk of damage during extreme weather.
- Consult the following Federal and State-level resources for estimating flood risk:
 - –U.S. Department of Homeland Security Federal Emergency Management Agency (FEMA) <u>Flood Map Service Center</u>—for official flood maps
 - —Alabama Department of Economic and Community Affairs Flood Map website; Florida Flood Risk Information System website; Georgia Department of Natural Resources Flood Map Program website; Louisiana State University AgCenter FloodMaps Portal website; Mississippi Emergency Management Agency Floodplain Management website; North Carolina Flood Risk Information System website; South Carolina Department of Natural Resources Flood Mitigation Program website; Virginia Department of Conservation and Recreation Flood Risk Information website
- Determine proximity to bodies of water at risk for storm surge. In some areas, storm surge can cause flooding many miles inland from the coast. View the NOAA <u>National Storm Surge Hazard Map</u> to assess your risk and plan a safe evacuation route.

Roads and utilities

- Choose a site with good roads that will allow multiple escape routes when
 evacuating from hurricanes and tropical storms that can cause rising flood
 waters, storm surge, or downed trees.
- It is recommended, when possible, to have areas at higher elevations so farm equipment can be easily moved to avoid flooding.
- Plan to have utilities and other critical infrastructure permanently constructed on higher ground to avoid equipment and infrastructure damage during flooding.

Hurricane Preparation and Recovery in the Southeast: Citrus Producers Guide APPENDIX: Initial Site Planning

• Search for areas with resilient electrical grids. Avoid relatively isolated sites with limited access to electrical utilities.

Natural windbreaks

• If possible, choose a site with natural windbreaks, such as wooded areas surrounding the field.

Resource Links

Alabama Resource Links

University Extension Websites	Purpose
Extension Office Locator*	Contact information for university Extension Agents in your county
<u>Disaster</u> *	Resources to help prepare for and recover from hurricanes and other disasters
Extension Disaster Education Network (EDEN)	Information and program resources to help with hurricane preparedness and recovery

^{*} Alabama Cooperative Extension System

State Websites	Purpose
Alabama <u>Governor's Office</u>	News and information from the Governor, including evacuation orders and emergency declarations
Alabama Department of Agriculture and Industries (<u>ADAI</u>)	Main source for answers to your agricultural-related questions
Alabama Emergency Management Agency	News and resources to help you prepare for, respond to, and recover from emergencies, including hurricanes.

Federal Websites	Purpose
United States Department of Agriculture (<u>USDA</u>)	News and announcements related to agricultural commodities and disaster recovery programs
USDA <u>Disaster Resource Center</u>	Resources to help you build long-term resilience to and recover from hurricanes and other disasters
USDA Office Locator	Contact information for USDA offices in your county, including FSA, NRCS, Rural Development, and Conservation Districts
USDA Farm Service Agency (<u>FSA</u>)	Assistance with securing loans, receiving payments, and applying for disaster relief programs
USDA <u>FSA Alabama</u>	Focus on State FSA resources, including financial and technical information sharing
USDA Natural Resources Conservation Service (NRCS)	Financial and technical assistance for farmers, ranchers and forest landowners
USDA NRCS Alabama	Focus on State NRCS resources, including financial and technical information sharing
USDA Risk Management Agency (RMA)	Assistance with Federal Crop Insurance and managing risk
USDA RMA Agent Locator	Contact information for local RMA offices in your county
US Department of Homeland Security Federal Emergency Management Agency (FEMA)	News and information to help you prepare for and recover from hurricanes and other disasters
US Department of Homeland Security <u>Hurricane Preparedness</u>	Resources to help individuals prepare for and recover from hurricanes
US Department of Commerce National Oceanic and Atmospheric Administration (NOAA)	Resources to view historical, current and predicted hurricane activity and warnings in your areas
NOAA National Hurricane Center	Current and forecasted tropical cyclone activity, educational resources, and advisory warnings for your area of interest
NOAA National Weather Service Weather-Ready Nation	Latest news, information and technology to enable informed decision-making before, during, and after a hurricane strikes

Florida Resource Links

University Extension Websites	Purpose
<u>Citrus</u> *	Resources to help farmers improve citrus management and productivity
Extension Office Locator*	Contact information for university Extension Agents in your county
Disaster Preparation and Recovery*	Resources to help prepare for and recover from hurricanes and other disasters
Extension Disaster Education Network (<u>EDEN</u>)	Information and program resources to help with hurricane preparedness and recovery

^{*} University of Florida IFAS Extension

State Websites	Purpose
Florida <u>Governor's Office</u>	News and information from the Governor, including evacuation orders and emergency declarations
Florida Department of Agriculture and Consumer Services (FDACS)	Main source for answers to your agricultural-related questions
Florida <u>Division of Emergency</u> <u>Management</u>	News and resources to help you prepare for, respond to, and recover from emergencies, including hurricanes.
Florida Emergency Response Team	Disaster assistance resources for residents

Federal Websites	Purpose
United States Department of Agriculture (<u>USDA</u>)	News and announcements related to agricultural commodities and disaster recovery programs
USDA <u>Disaster Resource Center</u>	Resources to help you build long-term resilience to and recover from hurricanes and other disasters
USDA Office Locator	Contact information for USDA offices in your county, including FSA, NRCS, Rural Development, and Conservation Districts
USDA Farm Service Agency (<u>FSA</u>)	Assistance with securing loans, receiving payments, and applying for disaster relief programs
USDA <u>FSA Florida</u>	Focus on State FSA resources, including financial and technical information sharing
USDA Natural Resources Conservation Service (NRCS)	Financial and technical assistance for farmers, ranchers and forest landowners
USDA NRCS Florida	Focus on State NRCS resources, including financial and technical information sharing
USDA Risk Management Agency (RMA)	Assistance with Federal Crop Insurance and managing risk
USDA RMA Agent Locator	Contact information for local RMA offices in your county
US Department of Homeland Security Federal Emergency Management Agency (FEMA)	News and information to help you prepare for and recover from hurricanes and other disasters
US Department of Homeland Security <u>Hurricane Preparedness</u>	Resources to help individuals prepare for and recover from hurricanes
US Department of Commerce National Oceanic and Atmospheric Administration (NOAA)	Resources to view historical, current and predicted hurricane activity and warnings in your areas
NOAA National Hurricane Center	Current and forecasted tropical cyclone activity, educational resources, and advisory warnings for your area of interest
NOAA National Weather Service Weather-Ready Nation	Latest news, information and technology to enable informed decision-making before, during, and after a hurricane strikes

Georgia Resource Links

University Extension Websites	Purpose
Maintaining Commercial Citrus in Georgia*	Resources to help farmers improve citrus management and productivity
Extension Office Locator*	Contact information for university Extension Agents in your county
Emergency Resources*	Resources to help prepare for and recover from hurricanes and other disasters
Extension Disaster Education Network (<u>EDEN</u>)	Information and program resources to help with hurricane preparedness and recovery

^{*} University of Georgia Cooperative Extension

State Websites	Purpose
Georgia Governor's Office	News and information from the Governor, including evacuation orders and emergency declarations
Georgia Department of Agriculture (GDA)	Main source for answers to your agricultural-related questions
Georgia Emergency Management and Homeland Security Agency	News and resources to help you prepare for, respond to, and recover from emergencies, including hurricanes.

Federal Websites	Purpose
United States Department of Agriculture (<u>USDA</u>)	News and announcements related to agricultural commodities and disaster recovery programs
USDA <u>Disaster Resource Center</u>	Resources to help you build long-term resilience to and recover from hurricanes and other disasters
USDA Office Locator	Contact information for USDA offices in your county, including FSA, NRCS, Rural Development, and Conservation Districts
USDA Farm Service Agency (<u>FSA</u>)	Assistance with securing loans, receiving payments, and applying for disaster relief programs
USDA <u>FSA Georgia</u>	Focus on State FSA resources, including financial and technical information sharing
USDA Natural Resources Conservation Service (NRCS)	Financial and technical assistance for farmers, ranchers and forest landowners
USDA <u>NRCS Georgia</u>	Focus on State NRCS resources, including financial and technical information sharing
USDA Risk Management Agency (RMA)	Assistance with Federal Crop Insurance and managing risk
USDA RMA Agent Locator	Contact information for local RMA offices in your county
US Department of Homeland Security Federal Emergency Management Agency (FEMA)	News and information to help you prepare for and recover from hurricanes and other disasters
US Department of Homeland Security <u>Hurricane Preparedness</u>	Resources to help individuals prepare for and recover from hurricanes
US Department of Commerce National Oceanic and Atmospheric Administration (NOAA)	Resources to view historical, current and predicted hurricane activity and warnings in your areas
NOAA National Hurricane Center	Current and forecasted tropical cyclone activity, educational resources, and advisory warnings for your area of interest
NOAA National Weather Service Weather-Ready Nation	Latest news, information and technology to enable informed decision-making before, during, and after a hurricane strikes

Louisiana Resource Links

University Extension Websites	Purpose
<u>Citrus</u> *	Resources to help farmers improve citrus management and productivity
Extension Office Locator*	Contact information for university Extension Agents in your county
Disaster Information*	Resources to help prepare for and recover from hurricanes and other disasters
Extension Disaster Education Network (<u>EDEN</u>)	Information and program resources to help with hurricane preparedness and recovery

^{*} Louisiana State University AgCenter

State Websites	Purpose
Louisiana <u>Governor's Office</u>	News and information from the Governor, including evacuation orders and emergency declarations
Louisiana Department of Agriculture and Forestry (<u>LDAF</u>)	Main source for answers to your agricultural-related questions
Louisiana Governor's Office of Homeland Security and Emergency Preparedness	News and resources to help you prepare for, respond to, and recover from emergencies, including hurricanes.
Emergency Louisiana	Disaster assistance resources for residents

Federal Websites	Purpose
United States Department of Agriculture (<u>USDA</u>)	News and announcements related to agricultural commodities and disaster recovery programs
USDA <u>Disaster Resource Center</u>	Resources to help you build long-term resilience to and recover from hurricanes and other disasters
USDA Office Locator	Contact information for USDA offices in your county, including FSA, NRCS, Rural Development, and Conservation Districts
USDA Farm Service Agency (<u>FSA</u>)	Assistance with securing loans, receiving payments, and applying for disaster relief programs
USDA <u>FSA Louisiana</u>	Focus on State FSA resources, including financial and technical information sharing
USDA Natural Resources Conservation Service (NRCS)	Financial and technical assistance for farmers, ranchers and forest landowners
USDA NRCS Louisiana	Focus on State NRCS resources, including financial and technical information sharing
USDA Risk Management Agency (RMA)	Assistance with Federal Crop Insurance and managing risk
USDA RMA Agent Locator	Contact information for local RMA offices in your county
US Department of Homeland Security Federal Emergency Management Agency (FEMA)	News and information to help you prepare for and recover from hurricanes and other disasters
US Department of Homeland Security Hurricane Preparedness	Resources to help individuals prepare for and recover from hurricanes
US Department of Commerce National Oceanic and Atmospheric Administration (NOAA)	Resources to view historical, current and predicted hurricane activity and warnings in your areas
NOAA National Hurricane Center	Current and forecasted tropical cyclone activity, educational resources, and advisory warnings for your area of interest
NOAA National Weather Service <u>Weather-Ready Nation</u>	Latest news, information and technology to enable informed decision-making before, during, and after a hurricane strikes

Mississippi Resource Links

University Extension Websites	Purpose
Extension Office Locator*	Contact information for university Extension Agents in your county
Disaster Preparedness*	Resources to help prepare for and recover from hurricanes and other disasters
Extension Disaster Education Network (<u>EDEN</u>)	Information and program resources to help with hurricane preparedness and recovery

^{*} Mississippi State University Extension Service

State Websites	Purpose
Mississippi Governor's Office	News and information from the Governor, including evacuation orders and emergency declarations
Mississippi Department of Agriculture and Commerce (MDAC)	Main source for answers to your agricultural-related questions
Mississippi <u>Emergency</u> Management Agency	News and resources to help you prepare for, respond to, and recover from emergencies, including hurricanes.

Federal Websites	Purpose
United States Department of Agriculture (<u>USDA</u>)	News and announcements related to agricultural commodities and disaster recovery programs
USDA <u>Disaster Resource Center</u>	Resources to help you build long-term resilience to and recover from hurricanes and other disasters
USDA Office Locator	Contact information for USDA offices in your county, including FSA, NRCS, Rural Development, and Conservation Districts
USDA Farm Service Agency (<u>FSA</u>)	Assistance with securing loans, receiving payments, and applying for disaster relief programs
USDA <u>FSA Mississippi</u>	Focus on State FSA resources, including financial and technical information sharing
USDA Natural Resources Conservation Service (NRCS)	Financial and technical assistance for farmers, ranchers and forest landowners
USDA <u>NRCS Mississippi</u>	Focus on State NRCS resources, including financial and technical information sharing
USDA Risk Management Agency (RMA)	Assistance with Federal Crop Insurance and managing risk
USDA RMA Agent Locator	Contact information for local RMA offices in your county
US Department of Homeland Security Federal Emergency Management Agency (FEMA)	News and information to help you prepare for and recover from hurricanes and other disasters
US Department of Homeland Security <u>Hurricane Preparedness</u>	Resources to help individuals prepare for and recover from hurricanes
US Department of Commerce National Oceanic and Atmospheric Administration (NOAA)	Resources to view historical, current and predicted hurricane activity and warnings in your areas
NOAA National Hurricane Center	Current and forecasted tropical cyclone activity, educational resources, and advisory warnings for your area of interest
NOAA National Weather Service <u>Weather-Ready Nation</u>	Latest news, information and technology to enable informed decision-making before, during, and after a hurricane strikes

North Carolina Resource Links

University Extension Websites	Purpose
Extension Office Locator*	Contact information for university Extension Agents in your county
Disaster Information Center*	Resources to help prepare for and recover from hurricanes and other disasters
Extension Disaster Education Network (EDEN)	Information and program resources to help with hurricane preparedness and recovery

^{*} North Carolina Cooperative Extension

State Websites	Purpose
North Carolina <u>Governor's Office</u>	News and information from the Governor, including evacuation orders and emergency declarations
North Carolina Department of Agriculture and Consumer Services (NCDA&CS)	Main source for answers to your agricultural-related questions
North Carolina <u>Division of</u> Emergency Management	News and resources to help you prepare for, respond to, and recover from emergencies, including hurricanes.

Federal Websites	Purpose
United States Department of Agriculture (<u>USDA</u>)	News and announcements related to agricultural commodities and disaster recovery programs
USDA <u>Disaster Resource Center</u>	Resources to help you build long-term resilience to and recover from hurricanes and other disasters
USDA Office Locator	Contact information for USDA offices in your county, including FSA, NRCS, Rural Development, and Conservation Districts
USDA Farm Service Agency (<u>FSA</u>)	Assistance with securing loans, receiving payments, and applying for disaster relief programs
USDA FSA North Carolina	Focus on State FSA resources, including financial and technical information sharing
USDA Natural Resources Conservation Service (NRCS)	Financial and technical assistance for farmers, ranchers and forest landowners
USDA NRCS North Carolina	Focus on State NRCS resources, including financial and technical information sharing
USDA Risk Management Agency (RMA)	Assistance with Federal Crop Insurance and managing risk
USDA RMA Agent Locator	Contact information for local RMA offices in your county
US Department of Homeland Security Federal Emergency Management Agency (FEMA)	News and information to help you prepare for and recover from hurricanes and other disasters
US Department of Homeland Security Hurricane Preparedness	Resources to help individuals prepare for and recover from hurricanes
US Department of Commerce National Oceanic and Atmospheric Administration (NOAA)	Resources to view historical, current and predicted hurricane activity and warnings in your areas
NOAA National Hurricane Center	Current and forecasted tropical cyclone activity, educational resources, and advisory warnings for your area of interest
NOAA National Weather Service <u>Weather-Ready Nation</u>	Latest news, information and technology to enable informed decision-making before, during, and after a hurricane strikes

South Carolina Resource Links

University Extension Websites	Purpose
Extension Office Locator*	Contact information for university Extension Agents in your county
Emergency Preparedness and Post Hurricane Impact Resources*	Resources to help prepare for and recover from hurricanes and other disasters
Extension Disaster Education Network (EDEN)	Information and program resources to help with hurricane preparedness and recovery

^{*} Clemson University Cooperative Extension

State Websites	Purpose
South Carolina Governor's Office	News and information from the Governor, including evacuation orders and emergency declarations
South Carolina Department of Agriculture (SCDA)	Main source for answers to your agricultural-related questions
South Carolina Emergency Management Division	News and resources to help you prepare for, respond to, and recover from emergencies, including hurricanes.
Team South Carolina Emergency Response	Disaster assistance resources for residents

Federal Websites	Purpose
United States Department of Agriculture (<u>USDA</u>)	News and announcements related to agricultural commodities and disaster recovery programs
USDA <u>Disaster Resource Center</u>	Resources to help you build long-term resilience to and recover from hurricanes and other disasters
USDA Office Locator	Contact information for USDA offices in your county, including FSA, NRCS, Rural Development, and Conservation Districts
USDA Farm Service Agency (<u>FSA</u>)	Assistance with securing loans, receiving payments, and applying for disaster relief programs
USDA FSA South Carolina	Focus on State FSA resources, including financial and technical information sharing
USDA Natural Resources Conservation Service (NRCS)	Financial and technical assistance for farmers, ranchers and forest landowners
USDA NRCS South Carolina	Focus on State NRCS resources, including financial and technical information sharing
USDA Risk Management Agency (RMA)	Assistance with Federal Crop Insurance and managing risk
USDA <u>RMA Agent Locator</u>	Contact information for local RMA offices in your county
US Department of Homeland Security Federal Emergency Management Agency (FEMA)	News and information to help you prepare for and recover from hurricanes and other disasters
US Department of Homeland Security Hurricane Preparedness	Resources to help individuals prepare for and recover from hurricanes
US Department of Commerce National Oceanic and Atmospheric Administration (NOAA)	Resources to view historical, current and predicted hurricane activity and warnings in your areas
NOAA National Hurricane Center	Current and forecasted tropical cyclone activity, educational resources, and advisory warnings for your area of interest
NOAA National Weather Service Weather-Ready Nation	Latest news, information and technology to enable informed decision-making before, during, and after a hurricane strikes

Virginia Resource Links

University Extension Websites	Purpose
Extension Office Locator*	Contact information for university Extension Agents in your county
Disaster Education Network*	Resources to help prepare for and recover from hurricanes and other disasters
Extension Disaster Education Network (<u>EDEN</u>)	Information and program resources to help with hurricane preparedness and recovery

^{*} Virginia Cooperative Extension

State Websites	Purpose
Virginia Governor's Office	News and information from the Governor, including evacuation orders and emergency declarations
Virginia Department of Agriculture and Consumer Services (VDACS)	Main source for answers to your agricultural-related questions
Virginia Department of Emergency Management	News and resources to help you prepare for, respond to, and recover from emergencies, including hurricanes.

Federal Websites	Purpose
United States Department of Agriculture (<u>USDA</u>)	News and announcements related to agricultural commodities and disaster recovery programs
USDA <u>Disaster Resource Center</u>	Resources to help you build long-term resilience to and recover from hurricanes and other disasters
USDA Office Locator	Contact information for USDA offices in your county, including FSA, NRCS, Rural Development, and Conservation Districts
USDA Farm Service Agency (<u>FSA</u>)	Assistance with securing loans, receiving payments, and applying for disaster relief programs
USDA <u>FSA Virginia</u>	Focus on State FSA resources, including financial and technical information sharing
USDA Natural Resources Conservation Service (NRCS)	Financial and technical assistance for farmers, ranchers and forest landowners
USDA <u>NRCS Virginia</u>	Focus on State NRCS resources, including financial and technical information sharing
USDA Risk Management Agency (RMA)	Assistance with Federal Crop Insurance and managing risk
USDA <u>RMA Agent Locator</u>	Contact information for local RMA offices in your county
US Department of Homeland Security Federal Emergency Management Agency (FEMA)	News and information to help you prepare for and recover from hurricanes and other disasters
US Department of Homeland Security <u>Hurricane Preparedness</u>	Resources to help individuals prepare for and recover from hurricanes
US Department of Commerce National Oceanic and Atmospheric Administration (NOAA)	Resources to view historical, current and predicted hurricane activity and warnings in your areas
NOAA National Hurricane Center	Current and forecasted tropical cyclone activity, educational resources, and advisory warnings for your area of interest
NOAA National Weather Service Weather-Ready Nation	Latest news, information and technology to enable informed decision-making before, during, and after a hurricane strikes

SUGGESTED CITATION

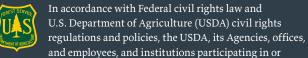
Alferez, Fernando; Zekri, Mongi.

[In review]. Citrus producers guide. In: McNulty, Steven; Gavazzi, Michael; Matchett, Karin, eds. Hurricane preparation and recovery in the Southeastern United States. Gen. Tech. Rep. SRS-xxx. Asheville, NC: U.S. Department of Agriculture Forest Service, Southern Research Station.



USDA Southeast Climate Hub https://www.climatehubs.usda.gov/hubs/southeast/

To access this guide, as well as those produced for other commodities, please visit: https://www.climatehubs.usda.gov/hubs/southeast/topics/



administering USDA programs are prohibited from discriminating based on race, color, national origin, religion, sex, gender identity (including gender expression), sexual orientation, disability, age, marital status, family/parental status, income derived from a public assistance program, political beliefs, or reprisal or retaliation for prior civil rights activity, in any program or activity conducted or funded by USDA (not all bases apply to all programs). Remedies and complaint filing deadlines vary by program or incident.

Persons with disabilities who require alternative means of communication for program information (e.g., Braille, large print, audiotape, American Sign Language, etc.) should contact the responsible Agency or USDA's TARGET Center at (202) 720-2600 (voice and TTY) or contact USDA through the Federal Relay Service at (800) 877-8339. Additionally, program information may be made available in languages other than English.

To file a program discrimination complaint, complete the USDA Program Discrimination Complaint Form, AD-3027, found online at http://www.ascr.usda.gov/complaint_filing_cust.html and at any USDA office or write a letter addressed to USDA and provide in the letter all of the information requested in the form. To request a copy of the complaint form, call (866) 632-9992. Submit your completed form or letter to USDA by: (1) mail: U.S. Department of Agriculture, Office of the Assistant Secretary for Civil Rights, 1400 Independence Avenue, SW, Washington, D.C. 20250-9410; (2) fax: (202) 690-7442; or (3) email: program.intake@usda.gov.

USDA is an equal opportunity provider, employer, and lender.